# <u>Tuesday 9<sup>th</sup> June</u>

PE with Joe - <u>https://www.youtube.com/user/thebodycoach1</u>

# Speed sound session

The children are very familiar with the RWI routines. Play the videos for your set and you will see, they know what to do! We have now included a Fred Fingers and hold a sentence session in order to give the children a further writing opportunity.

Set 1 – <u>https://www.youtube.com/channel/UCo7fbLgY2oA\_cFCIg9GdxtQ</u>

Set 2 – ar – <u>https://youtu.be/PJVAGF--isk</u>

https://youtu.be/aaTHGh82wCO

Set 3 – aw - <u>https://youtu.be/e3xzaBn7qzM</u>

https://youtu.be/Y2GOWbJfCJk

### Maths

Colour a quarter of each shape. Can you do it in different ways? - See below

### Reading

Read one of your favourite books to you parent/carer. If you have ran out of books, log on to your myon.co.uk and find a book from there!

# English

Using the sentence starters, can you make up a story for Fergus? Then have a go at writing the story out. See below

### Story time

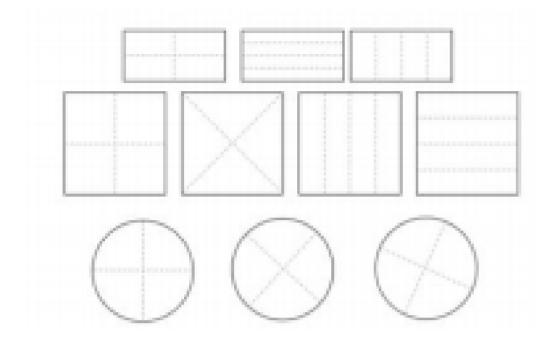
https://youtu.be/ILv4Ss2iu3A



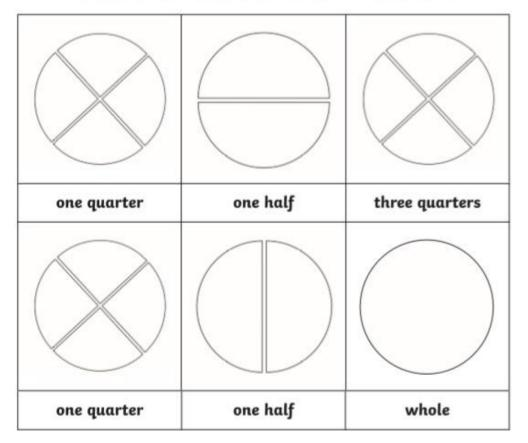
#### PSHE

A history of cars. Read through the PowerPoint then complete the car comparison activity sheet. <mark>See below</mark> Tuesday 9<sup>th</sup> June – Maths

Colour a quarter of each shape. Can you do it in different ways?



# **Read and Colour the Fractions**

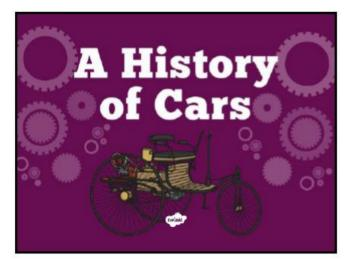





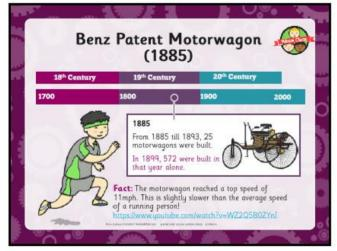


When you've told your story to a grown up, write it down on a separate piece of paper


# Tuesday 9<sup>th</sup> June – History















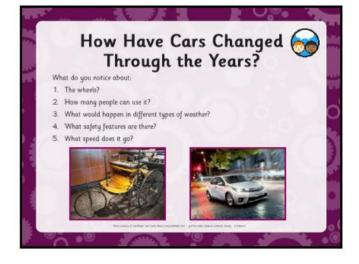




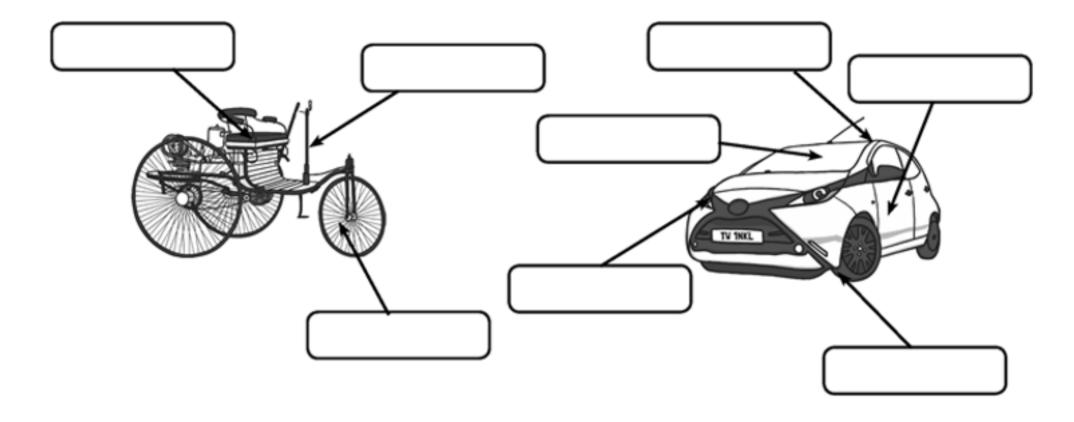








Old and New Car Comparison



Word Bank								
four wheels	three wheels	steering crank	doors	windscreen	two-seater	lights	roof	