<u>Monday 22nd June</u>

PE with Joe - <u>https://www.youtube.com/user/thebodycoach1</u>

Speed sound session

The children are very familiar with the RWI routines. Play the videos for your set and you will see, they know what to do! We have now included a Fred Fingers and hold a sentence session in order to give the children a further writing opportunity.

Set 1 – <u>https://www.youtube.com/channel/UCo7fbLgY2oA_cFCIg9GdxtQ</u>

Set 2 – ow – <u>https://youtu.be/HzqroSzx93A</u>

https://youtu.be/gxQz2C5H-ZE

Set 3 – ear - <u>https://youtu.be/B3ko2qX7B18</u>

https://www.youtube.com/watch?v=7gzqE1IqapO&t=1s

Maths

Ordering numbers – see below.

Reading

Read one of your favourite books to you parent/carer. If you have ran out of books, log on to your myon.co.uk and find a book from there!

English

When you go for a walk, collect some things and then tell your adult about what order you found them in – see below.

Story time

https://www.youtube.com/watch?v=6FpaJApAWwg&t=25s



History

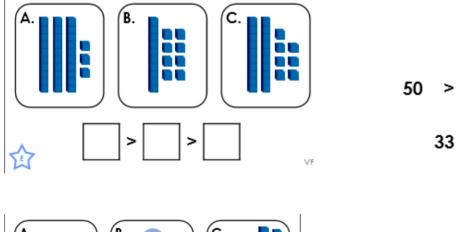
<u>https://www.bbc.co.uk/teach/class-clips-video/true-stories-isambard-kingdom-brunel/zjrtvk7</u>. Watch the video on Isambard Kingdom Brunel. Complete the Fact File – <u>see below</u>.

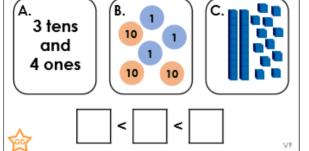
Monday 22nd June – Maths

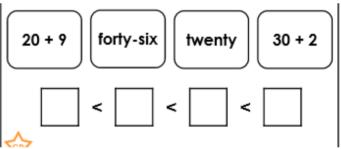
Ordering numbers



Put the numbers or amounts in order:







27

39

32

41

>

Which number is in the wrong place?

ninety- 84	75	sixty- one	65	fifty- three	25	21
-------------------	----	---------------	----	-----------------	----	----

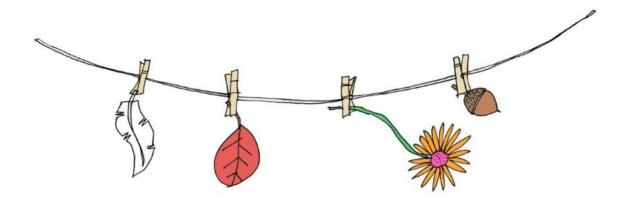
You might like playing this game:

https://www.topmarks.co.uk/ordering-and-sequencing/caterpillar-ordering



special things from my walk

On their walk to Friary Wood, the bears collected lots of things that interested them. When they got home, they pegged them all on a string to remind them of their happy day. They told each other what they had found.



This is what Curtis told his friends:

I collected lots of things on my walk. First, I found a soft white feather from a baby bird. I expect the baby bird has flown away now.

Next, I saw a beautiful red leaf so I put that in my basket. After that, I picked up a shiny, brown pebble which was on the path.



Finally, I found my favourite thing. It was a shiny acorn still in its shell.

★ When you go out for a walk, collect some things you see and peg them onto a string or a ribbon. Then you can tell your helper about what you found and the order in which you found them.

These words might help you:

First,

Next,

After that,

Finally,

Monday 22nd June - History - Write a fact file

https://www.bbc.co.uk/teach/class-clips-video/true-stories-isambard-kingdom-brunel/zjrtvk7.

Isambard Kingdom Brunel

Date of birth:					
Date of death:					
is significant because					
A picture of Isambard Kingdom Brunel.	Interesting Fact				