Our Incredible Planet

Day 2

Practice words.

Story Green Words

Story Green Words are made up of sounds your child has already learnt. This book contains the following Green Words:

incredib<u>le</u> sp<u>oiling</u> h<u>ar</u>mful gr<u>ee</u>nh<u>ouse</u>

destroying struggle avoid wrapped

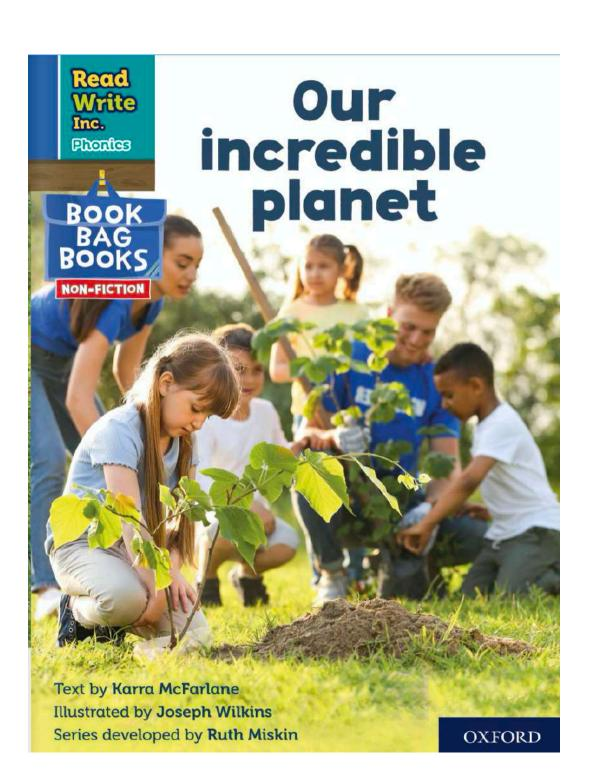
one	watch	school	small
wall	were	brother	their
there	where	I'm	tall
any	saw	fall	

Read the story

https://www.oxfordowl.co.uk/api/interactives/29249.html

Hold a sentence 1.		
Holu u seilleilce 1.	As the planet gets hot, plants and animals willstuggle to live.	





Important note


Read books to your children that are beyond the level they can read for themselves — every evening. They'll only want to become readers if they experience the joy of listening to a range of stories, non-fiction and poetry. Very soon, they will be able to read those books for themselves, as well as listen to them.

Vocabulary check

Tell your child the meaning of each word in the context of the book.

	definition:	sentence:
spoiling	destroying, damaging or ruining	Our planet is incredible, but we are spoiling it.
harmful	dangerous and damaging	Harmful gases are destroying the planet.
greenhouse gases	invisible gases in the air that trap heat on the Earth	Harmful gases, called greenhouse gases, are destroying the planet.
rot	become softer and is gradually destroyed	As rubbish begins to rot
form	make, build or create	Glass and metal can be melted to form more bottles and cans.
oil	a smooth, sticky liquid that comes from underground	It is best to avoid plastic, which is often formed using oil.

Our planet is incredible, but we are spoiling it. It is getting too hot.



4



How to help your child read this book

This book gives your child extra practice in reading a book that includes sounds he or she has learnt at school.

Ask your child to read the Story Green Words and Red Words below, before reading the book. Do not read the book to your child first. Point to the words as he or she reads. If your child hesitates, help him or her to sound-blend the word.

Re-read each sentence or page to ensure your child understands what they are reading. Children's attention is focused on reading the words and they find it hard to focus on the information at the same time.

Don't make them struggle too much and praise them when they succeed. Do it all with patience and love!

Story Green Words

Story Green Words are made up of sounds your child has already learnt. This book contains the following Green Words:

incredib<u>le</u> sp<u>oi</u>li<u>ng</u> h<u>ar</u>mful gr<u>ee</u>nh<u>ou</u> se destr<u>ou</u>i<u>ng</u> strugg<u>le</u> av<u>oi</u>d <u>wrapp</u>ed

Red Words

Red Words are harder to read because the letters represent unusual sounds. Ask your child to read the Red Words, but if he or she gets stuck on a word, read the word to your child. This book contains the following Red Words:

why they some there what do





Our incredible planet



Written by Karra McFarlane
Illustrated by Joseph Wilkins

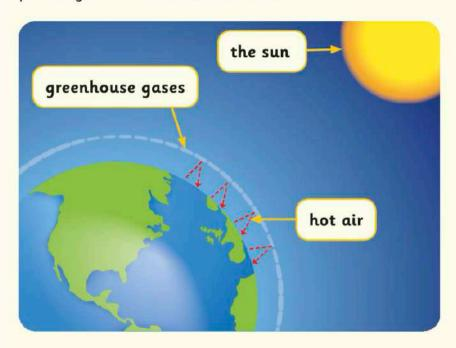
Why is this happening?

Harmful gases, called greenhouse gases, are destroying the planet. They get into the air when we throw rubbish in the bin and run our cars.





Greenhouse gases trap hot air on the planet, so the planet gets hot and cannot cool.



As the planet gets too hot, plants and animals will struggle to live.



As rubbish begins to rot, it lets off greenhouse gases into the air.

Some plastic rubbish put in the ground will stay there for a very long time and not rot. This is also bad for our planet.

What can you do to help?

Put less rubbish in the bin:

- collect card, metal and glass.
- · collect unwanted food and garden rubbish.
- · avoid plastic things.



Glass and metal can be melted to form more bottles and cans.





Food and garden rubbish can form compost, which helps the soil.

It is best to avoid plastic, which is often formed using oil. Pick things that are not wrapped in plastic when you go to the shop.



Cars let off lots of greenhouse gases.

What can you do to help?

Avoid travelling in a car:



Hop on your wheels.



Get on your feet.



Catch the bus.

Trees get rid of some of the gases from the air. What can you do to help? Plant more trees. tree soil

Will it help?

If we all do a little bit to stop putting harmful greenhouse gases into the air, we can help to protect our planet.



Think about the text

Talk with your child about how we can protect our planet from greenhouse gases.













12





Questions to read and answer

Ask your child to read the sentences and choose the correct answer.

- The planet is getting too cold / hot / big.
- Greenhouse gases are helpful / harmful / good.
- Card, metal and glass can be thrown in the bin / collected / put in the garden.
- 4. It is good to travel on the bus / in the car / in a truck.
- 5. To get rid of greenhouse gases, we can plant **card** / **bottles** / **trees**.





Questions to chat about

Read the questions aloud to your child and ask him or her to find the answers on the relevant pages. Do not ask your child to read the questions — the words are harder than he or she can read at the moment.

- p.6 When do greenhouse gases get into the air?
- p.7 What gets trapped on the planet by greenhouse gases?
- p.9 What is compost made from?
- p.9 What kind of packaging should you avoid?
- p.10 Name three ways to travel without using a car.

What is one thing you could do to help the planet?

OXFORD

UNIVERSITY PRES

Great Clarendon Street, Oxford, OX2 6DP, United Kingdom
Oxford University Press is a department of the University of Oxford.
It furthers the University's objective of excellence in research, scholarship,
and education by publishing worldwide. Oxford is a registered trade mark of
Oxford University Press in the UK and in certain other countries.

© Oxford University Press 2020

The moral rights of the author have been asserted. All rights reserved. No part of this publication may be reproduced, stored in a retrieval system, or transmitted, in any form or by any means, without the prior permission in writing of Oxford University Press, or as expressly permitted by law, by licence or under terms agreed with the appropriate reprographics rights organization. Enquiries concerning reproduction outside the scope of the above should be sent to the Rights Department, Oxford University Press, at

You must not circulate this work in any other form and you must impose this same condition on any acquirer

Mixed Pack of 10 ISBN 978-1-38-200076-5

Mixed Pack of 100 ISBN 978-1-38-200077-2

10987654321

Printed in China by Golden Cup

Acknowledgements

Cover photos: New Africa/Shutterstock and ratmaner/Shuterstock.

Illustrations: Joseph Wilkins.

Photo credits: PS Robert. s/Shutterstock; P6 (top) MikeDotaiShutterstock; P6 (bottom) Ssuaphotos/Shutterstock; P7 (top) Designua/Shutterstock; P7 (bottom) idiz/Shutterstock; P9 (top) Belish/Shutterstock; P9 (iniddle) BartCo/Stock/Getty Images Plus; P9 (bottom) Florian Geertner/Contributor/Photothek/Getty Images; P13 (top left) Morakot Kawinchan/Shutterstock; P13 (top middle) Aumnat/Shutterstock; P13 (top right) DGIimages/Shutterstock; P13 (middle left) Pixavril/Shutterstock; P13 (middle right) Myrleen Pearson/Alamy Stock Photo: P13 (bottom) Singkham/Shutterstock.



For school

Discover free eBooks, teaching notes, advice and support

For home

Helping your child's learning with free eBooks, essential tips and fun activities

www.oxfordowl.co.uk